

Shiny-K8s, a toolkit to easily and reproducibly deploy your (R)Shiny app thanks to docker and Kubernetes (without mastering them!)

Bryan Brancotte, Elodie Chapeaublanc

▶ To cite this version:

Bryan Brancotte, Elodie Chapeaublanc. Shiny-K8s, a toolkit to easily and reproducibly deploy your (R)Shiny app thanks to docker and Kubernetes (without mastering them!). JOBIM 2024, Jun 2024, Toulouse (FRANCE), France. . pasteur-04643557

HAL Id: pasteur-04643557 https://pasteur.hal.science/pasteur-04643557v1

Submitted on 10 Jul 2024

HAL is a multi-disciplinary open access archive for the deposit and dissemination of scientific research documents, whether they are published or not. The documents may come from teaching and research institutions in France or abroad, or from public or private research centers.

L'archive ouverte pluridisciplinaire **HAL**, est destinée au dépôt et à la diffusion de documents scientifiques de niveau recherche, publiés ou non, émanant des établissements d'enseignement et de recherche français ou étrangers, des laboratoires publics ou privés.



Shiny-K8s, a toolkit to easily and reproducibly deploy your (R)Shiny app thanks to docker and Kubernetes (without mastering them!)

Bryan Brancotte

Elodie Chapeaublanc

Bioinformatics and Biostatistics Hub, Institut Pasteur, Université de Paris, Paris, F-75015, France





Keywords: Shiny, Kubernetes, Reproducibility, DevOps, Docker

At the bioinformatics hub of Institut Pasteur - Paris, Our Shiny-K8s toolkit simplifies the deployment of R Shiny [1] and shiny-python apps [2]. It uses Docker [3], Kubernetes [4], Helm [5], and GitLab-CI/CD [6] for automated deployment. It promotes software developement best practice with GitLab source hosting and new instance automatically deployed for any new branch. Features include auto-scaling, updates without downtime, persistent storage, and private project content. The toolkit provides step-by-step documentation, and is available under an MIT license. Multiple projects at the Institut Pasteur are already using the toolkit.

Add toolkit your shiny app

- Add the toolkit files to the project Custom files according to your needs
 - Select your base image
 - R/Python/ubuntu version
 - Add Packages/dependencies
 - Define CPU/ram/storage
 - Add Namespace K8s/url apps

Commit a changes to gitlab

- Fixing a spelling
 - Adding a new chart

 - Updating dataset

DOC

Source

Example

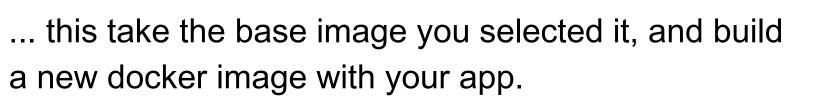






The took it

Build an image with your app



The image is pushed to a registry, ready to be used by k8s

Configure the application in the k8s clusters HELM

Indicate to kubernetes how to run your app:

- where is the image with you app
- what is the url to serve your app
- wether you need storage
- autoscalling
- no down time


Stop previous version and start new

Kubernetes do it automatically once we have specified information from the previous step with the most important


one: where is the image with your app

New version ready to be used

Everyone can use it, focus on science, and let the toolkit do the rest.







New commit!



Restart if it crashed

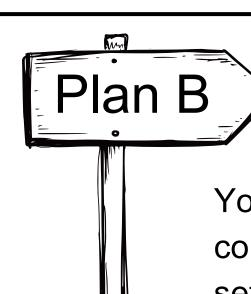
By a bug in your code, an OutOfMemory? Kubernetes sees it and restart your app

Scale up/down to fit usage

CPU/RAM to high? If you enabled this option, a new server is started to face the surge of trafic

Facilitated and encouraged by the toolkit

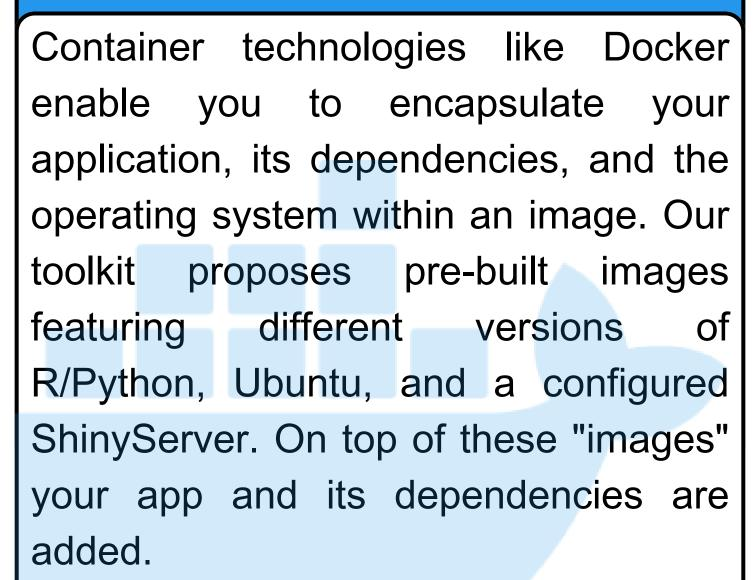
- Your app is more <u>reproducible</u>: every changes are tracked, you can redeploy a previous commit at anytime.
- Using git branches is encouraged : when a new branch is created, a new instance of your app starts serving this version of your app, with no additional task to do, just git checkout -b my-next-feature
- "I don't want my data in git" Adding your data in the source repository is not always the best choice (private data, too big, regular new version, ...). You can ask the toolkit to fetch data from any given url.

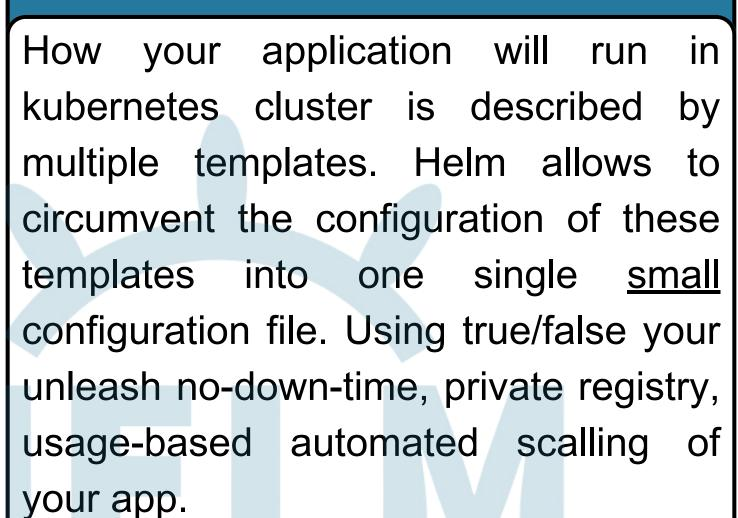


No Kubernetes?

You can still use the docker compose made for production settings, it pulls the image from the gitlab registry, and serve Just ask your app. sysadmin a virtual machine, and an url routed to the VM.

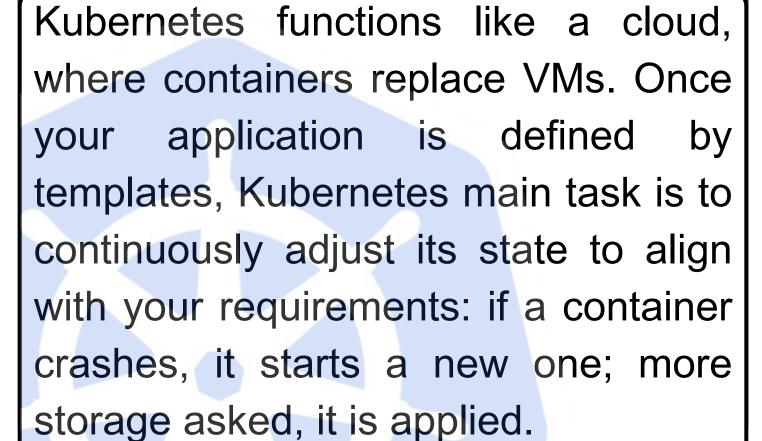
Docker





allocation (core, Resources storage) is also centralized in this file.

Kubernetes



Gitlab CI/CD

Continuous Integration and Deployment consists in having a workflow which test your app, build it, deploy it, package doc, publish it, ... CI/CD is triggered on any event such as commit.

Shiny-K8S toolkit, implemented a workflow where we build the image containing your app along with its dependencies, then use the template packaged by helm to describe how your app should be deployed, and actually transmit it to kubernetes. In this CI/CD workflow manually triggered task allows you to end data to your app in kubernetes



- 2. Shiny for Python, Documentation available from https://shiny.posit.co/py/
- 3. Merkel D. Docker: lightweight Linux containers for consistent development and deployment. Linux journal. 2014;2014(239):2. 4. Kubernetes is an open-source container orchestration engine for automating deployment, scaling, and management of containerized applications. The open-source project is hosted by the Cloud Native Computing Foundation https://kubernetes.io/
- 5. Helm, the package manager for kubernetes. Documentation available from https://helm.sh/ 6. Gitlab CI, Documentation available from https://docs.gitlab.com/ee/ci/index.html

